

Proactive asset management

Management tools



Our **behavioural Operating System (bOS)** drives effective management using 4 fundamental principles.



Finding it tough?

You may find yourself using up a substantial amount of your **workforce, time** and **effort** to reach your goals.



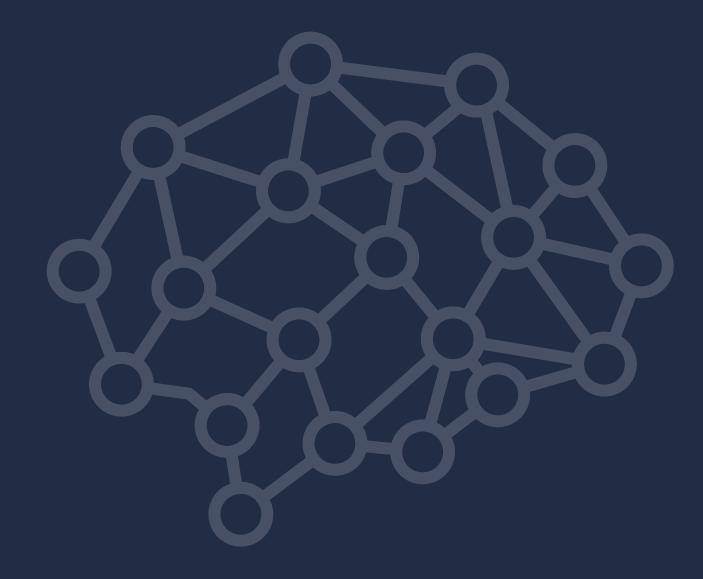
We'll make it easy!

A modern world demands modern solutions.

That is why we created a **platform** that provides many useful tools in one place.



beekbro



Proper management of vehicles requires **special intelligence** which our platform has in abundance.

Artificial Inteligence



Detailed driver scoring, prediction data and saving estimates enhance your fleet management operations and make your business more competitive.

Who's TOP, who's Not?

See all your driver information in one place, with a scoring and penalty system letting you sort the good from the bad in your fleet.

					JACK T	адлы	Vodov	
								;t; + ⊻
I	Drivers	Foul	Score≎	Penalties 0	Daily / km≎	Daily / h≎	Rating≎	_ Base _≎ Bonus
☆	Phill Spencer		-90 ♡	52	150	1h 20 m		<u>1000</u> 0
ې چ	Magnus Misterson		-20 [₺]	35	180	1h 35 m		<u>1000</u> 95
区 公	Robert Robertin		0 ¹⁰ ⊽	38	210	1h 48 m		<u>1000</u> 120
ul.	Samuel David		5 ∜	25	230	2h 20 m		<u>1000</u> 180
~~	 John Stones 		12 🔓	20	280	2h 43 m		<u>1000</u> 250
0	 Samir Mustafa 		17	0	350	3h 10 m		<u>1000</u> 400



Prediction

Notifying you of potential accidents and losses in real-time **to boost your profits and time on the road.**

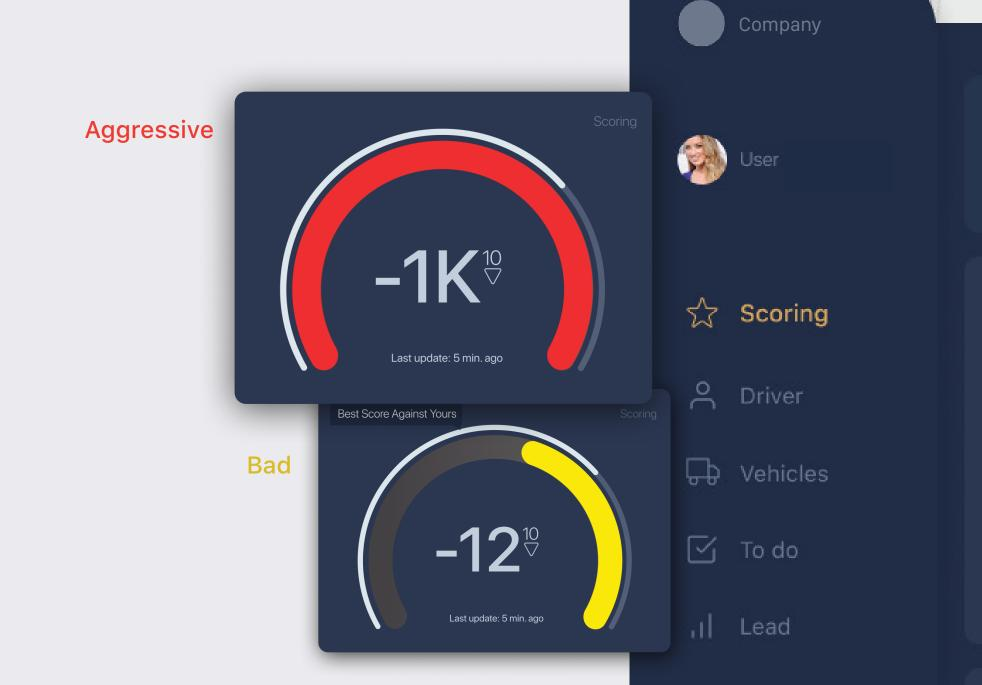


Know who your riskier drivers are in real-time.

Predict which drivers are likely to be involved in an accident.

Optimise your driver base and minimise **risk exposure.**

Be one step ahead





20[™] John Doe

Leader

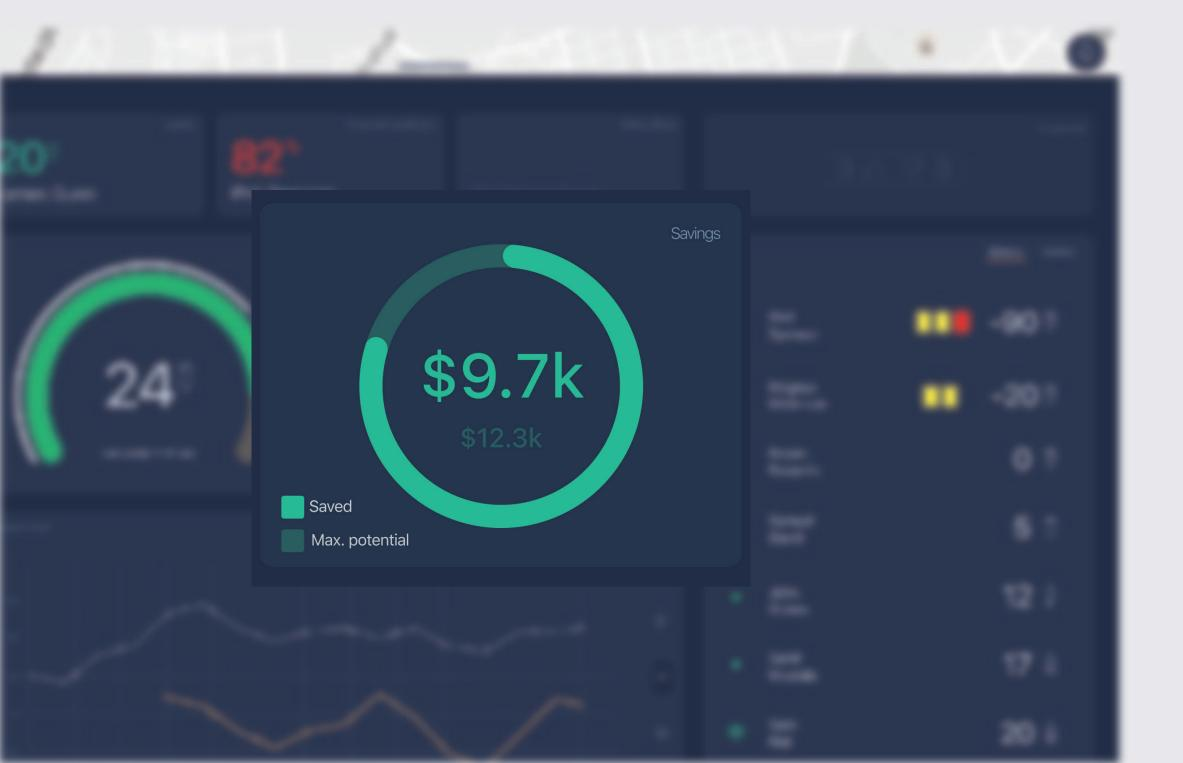
Accident Prediction 82%

Daniel Samuel

Last update: 5 min. ago

24^⁰

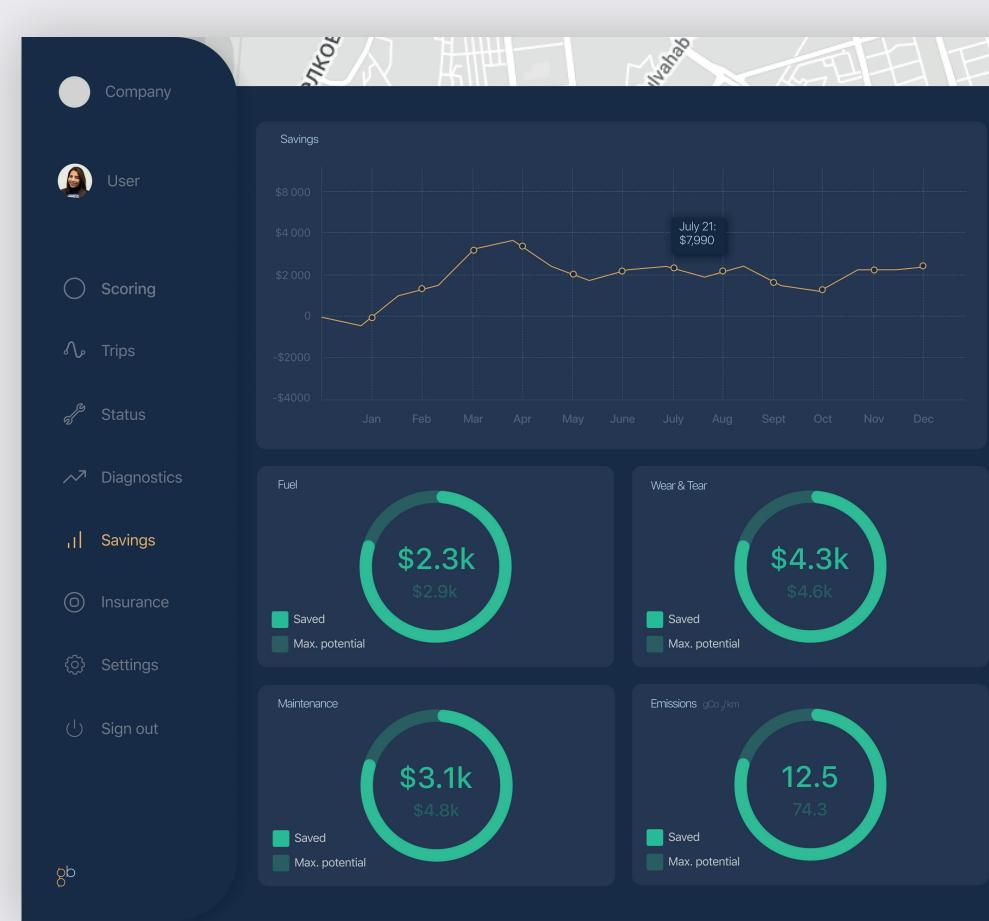
Be safe & Save



Predict your fleet's savings due to driver performance and risk prevention.

Save more, win more, and make your business more competitive.

Analyse and understand your savings with more detail than ever before!





Centralisation

Having your data in one place will simplify processing, reduce work effort and save time.



See the whole picture

 	 Spencer 21.12.2020 Depo Centre 16:40 Store Centre 	Foul	score≎ -90 ¹⁰ -60	Penalties≎ 52	Daily/km≎ 150	Daily / h 1h 20 1
☆ <th>Phill Spencer 21.12.2020 Oppo Centre 16:40 Store Centre</th><th></th><th>-90 </th><th></th><th></th><th></th>	Phill Spencer 21.12.2020 Oppo Centre 16:40 Store Centre		-90			
م 4 ا	Spencer 21.12.2020 Oppo Centre 16:40 Store Centre			52	150	1h 20
r G	 Depo Centre 16:40 Store Centre 		-60			
	≗ 16:40 ⊚ Store Centre		-60			
			-00	15	15	34 m
וו. ~~	 Maida Vale 15:40 Depo Centre 16:30 	•	-20	10	10	20 m
0 \$	 Depo 2 12:15 Maida Vale 13:10 		5	7	52	1h00n
	 Hillside ave 12:15 Depo 2 13:10 		15	4	25	47 m

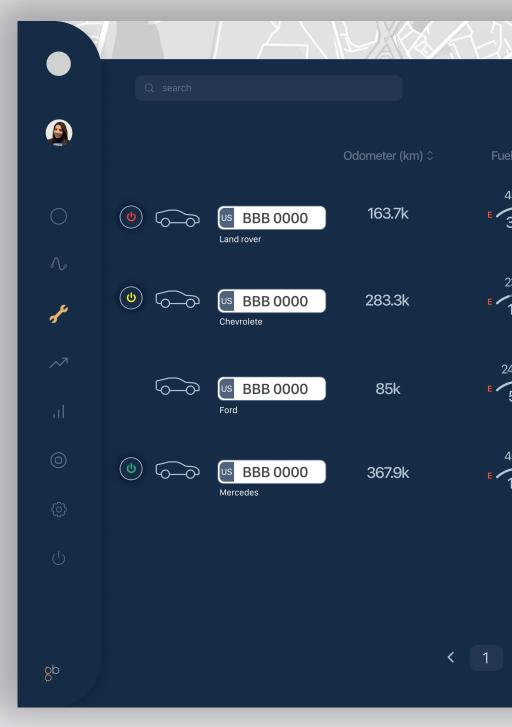
Delve deeper to see all the information you need on each and every trip.



	vobev	+ +†	(
	Rating≎	Base Bonus	<u>_</u> 0
n		<u>1000</u> 0)
		ccident prediction 82% 3000\$	
		op penalty	
			24
			15
			7
			7

Check your **fleet status**

The condition of your assets, usage metrics and other indicators will be at your fingertips.



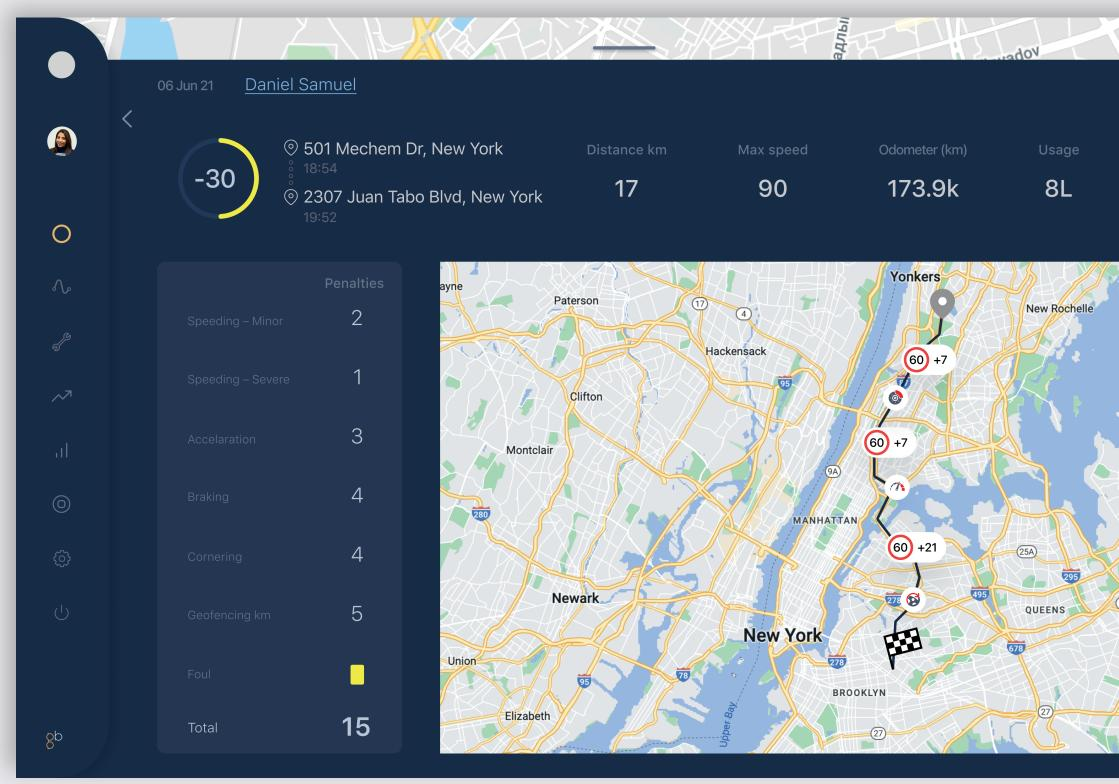
		uduha Bartupi	vadov	↓ † ↓ ↓ ↓
el Level ≎ 45 km	Engine Capacity 🗘	Maintenance 🗘	Condition 0	Collisions
30 L ^F 23 km	1991 cm ³	200	Normal	-
15 L F 148 km	2999 cm ³ 1598 cm ³	500 200	Bad Good	
57L ^F 45 km 18 L ^F	1998 cm	500	Normal	
10 L				

2 > Results 1-15 of 18

Efficiency

Improve your processes and workforce whilst managing your operations remotely.





When?

Track your assets and tasks, and monitor who is fulfilling them in **real-time**

Use geofencing and **be notified** when someone is straying off course.



Û

Thumbs Up!

See ratings for your drivers and customers based on the quality of completed tasks and strive for a more customer-friendly workforce.

			anne de la	Valadov	
۲		Reviews (10) See all		〔13 凸 ♀ 5〕	Storage 2 ~
	Phill Spancar			Contact John Woods	Email jw@storeage.com
☆	Spencer	Storage Storage 2 13:20 13:50	لې ا	Position Head of PR	Phone +1 000 000 00 00
ĉ	3 凸 (7 12)	Bad driving and behaviour			
Бр		Storage 2	2 hours ago		
99	Dislikes				
ß	behaviour 1	Abby rd O • • • • • • • • • • • • • • • • • •	Ş		
ഫ	service 0	Late about 15 min as always			
.ıl	timing 8				
	condition 2	Storage 3	a day ago		
~7	look 0				
0		Depo ◎ • • • • ● Depo 2 13:20 13:50	ப		
Ø		Nice guy with good driving skills!			
		Depo 2	2 days ago		

•
on the quality of
iendly workforce

And have this all at your fingertips with our **dedicated application**, available on **iOS and Android!**

- Access and manage your fleet remotely
- Make decisions on the move
- Always be notified if anything goes wrong



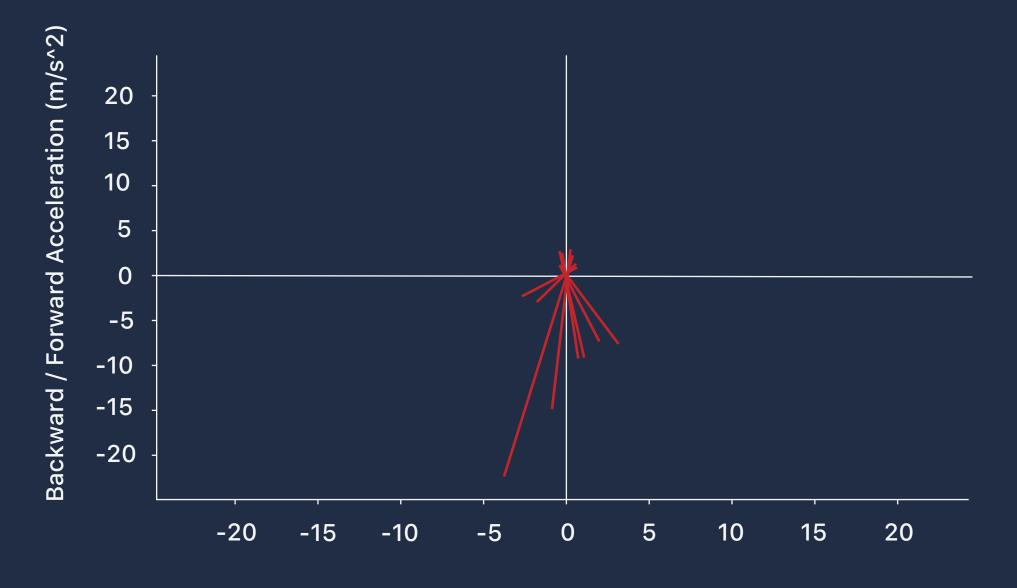
FNOL

First notification of loss instantly notifying you, and showing the initial information about loss, theft and any other damage done to your asset.



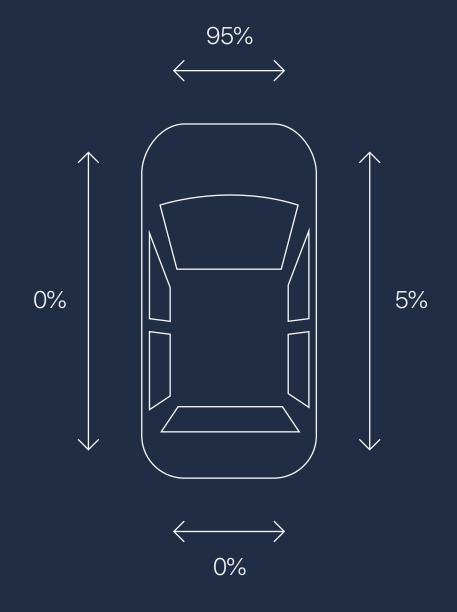
Direction of vehicle during crash



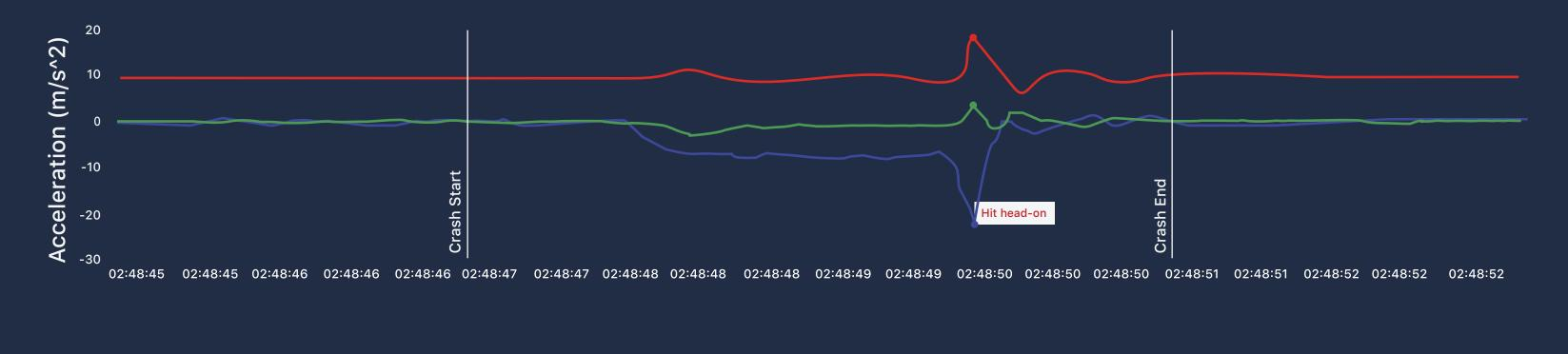


Left / Right Acceleration (m/s^2)

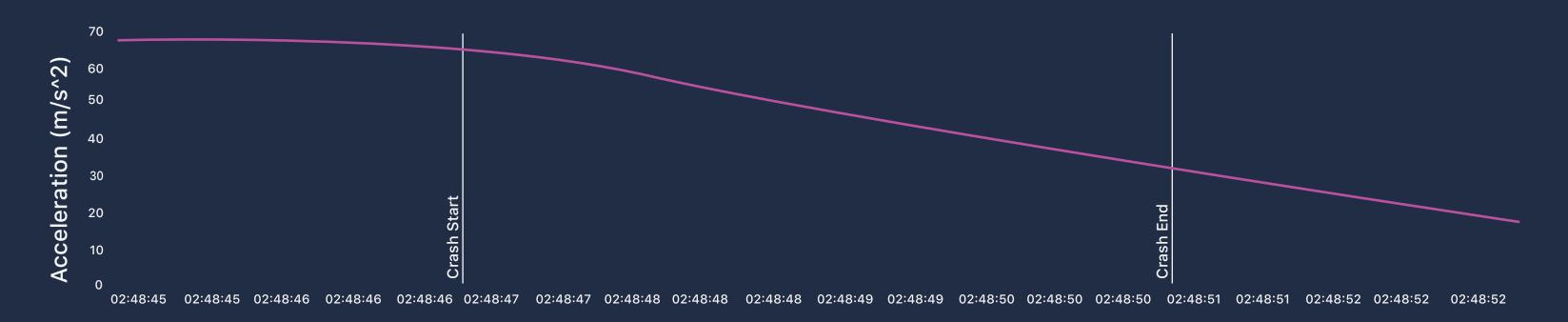
Probability of impact location on vehicle



Acceleration during crash



Speed during crash



Impact ID:	123ABCD11
Related Trip ID:	AZC90765
Impact Time	14:48:47
Upload Time	14:48:57
Driver ID	jennie.thomas
Validated	Yes

Crash Reconstruction Data

Crash Duration	4.07s	Vehicle Rollover	
Number of Impacts	1	Airbag Deployed	Not
Evasive Maneuver	Braking	Vehicle Driven Post Crash	
Mean Acceleration	-8 km/h/s	Outside Temperature	
Speed Before Accident	65 km/h	Day or Night	
Speed at impact	41 km/h	Cloud Coverage	
Delta-V	-33 km/h	Solar Position	249° A
Speed After Impact	32 km/h	Sun Facing Driver	
Yaw During Crash	No	Weather Conditions	

Severity

53

No t Confirmed No 21° Night 10% Az, -33° Alt No Clear

benefit?

By using the platform, you can properly and efficiently control your fleet and increase savings.



Fue saving

Fuel consumption represents 20% of fleet costs.

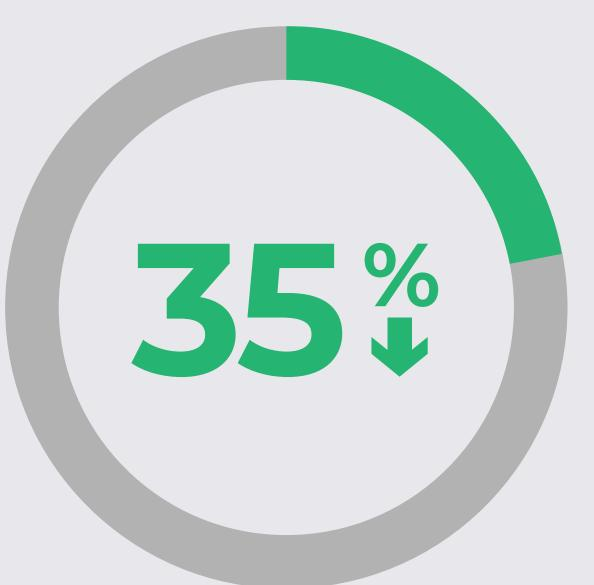


Consume less fuel / power





Take complete control of your fuel consumption and achieve up to 100% efficiency with GeekBro. Lowering the maximum speed limit for drivers by 8 km/h leads to lower fuel consumption.



Efficient fuel consumption can save up to



per car

per year.





Idling position accounts for 7% of total fuel consumption.

Source : EECA - Energy Efficiency & Conservation Authority



Through telematics, you can reduce fuel consumption and save $\frac{255000}{5000}$

per car, per year.

Are you protected?

One of the biggest considerations for car owners is safety. **Improving safety** has a direct impact on **reducing costs.**



Your fleet's anti-ageing treatment

Behavioural incentives result in more careful car handling and **25% less wear & tear.**

Drivers

John Doe Score≎

24 [△]₆

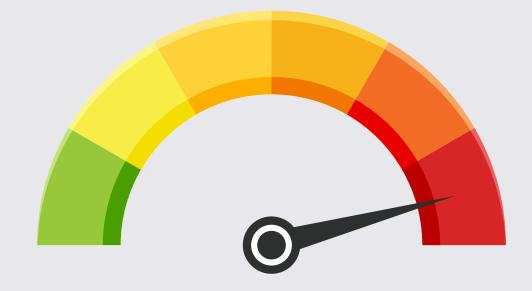
Fleets save **\$3000** per car per year due to less wear & tear.

Those who rush stumble and fall...

It is possible to **reduce the number** of all speed-related accidents by







by examining the speed indicators of drivers on the road.

Say No to Human loss



Of road all accidents involved trucks.



People killed in these road accidents in the EU last year.





Number of accidents reduced by telematics.


Check yourself...

of fleet vehicles do not pass technical inspections on time According to statistics

\$2500+

additional cost for each accident that may occur.





...before you wreck yourself

Preventable events

can save the car owner up to



By 2020, fleet owners increased their focus on telematics

by **72%** and felt a positive change in just 6 months.





To Sum Up

With GeekBro, the following improvements are made...

